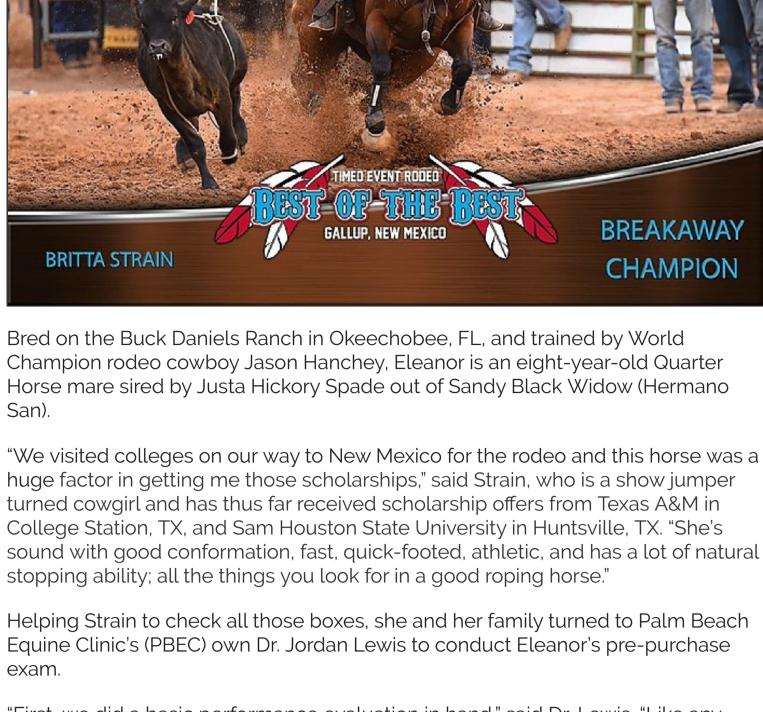
powered by "IContact



horse, won a National Breakaway Roping Championship, and earned two full-ride rodeo scholarships all in two weeks. Purchased a week before leaving for the Best of the Best Timed Event Rodeo in Gallup, NM, Sandy Black Spade, or "Eleanor", is the horse that helped get her achieve it all.



sport horse, in the case of roping it is all about performance. The goal is for the horse to perform well and do the job that it's supposed to do – that's what we consider when we are doing pre-purchase exams on horses that will go on to compete." Click to Read More

Vaccination Bundle - Farm Visit

- Dental Float (w/ sedation if necessary) - FREE! Nutrition Counseling



has seen numerous innovations in recent years. Whether in an effort to produce the healthiest, most talented foals, to prolong the competition career

of a mare, or make the most of a stallion's longevity, reproductive

from the days of the traditional

breeding shed.

Embryo Transfer

The most popular wave of

years is embryo transfers.

advancement that has hit the horse sport industry over the past several

science in horses has come a long way

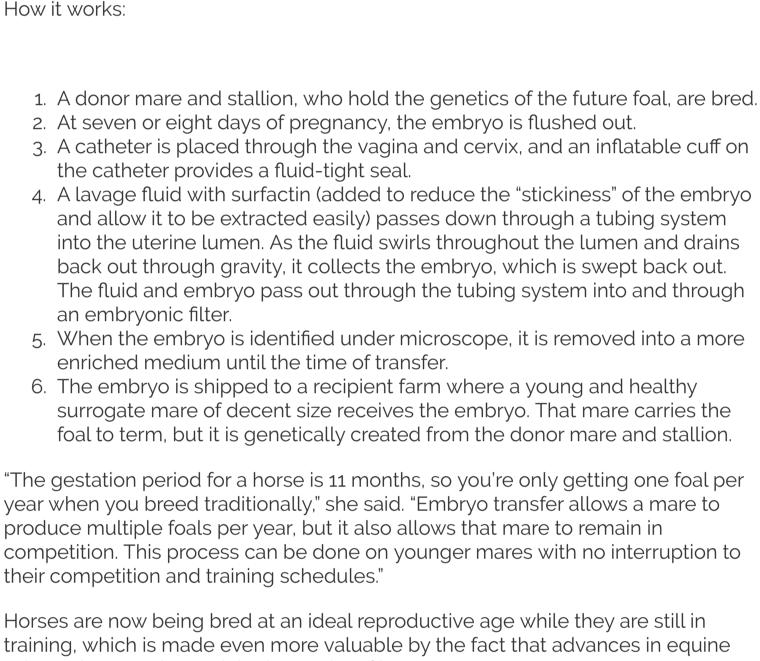
"I like the creating of life," said Dr. Katie Atwood, who is a Florida native and PBEC veterinarian currently pursuing steps to become a boardcertified reproductive specialist.

"Equine medicine is intriguing, but

you're dealing with sick, unhealthy

~EQUINE WELLNESS PROGRAM~

animals. With reproduction, I am working with healthy animals and Click to learn more about Dr. making their babies, which I love!" Katie Atwood!



from the sun and inclement weather similar to an indoor arena. PBEC's breeding shed also provides a hydraulic phantom mare. "We can raise and lower our phantom with the push of a button so it can be the appropriate height for the stallion," said Dr. Atwood. "Previously, we had to bring a

approximately 40% of horses have significant dental problems. What's the solution? According to Dr. Tyler Davis of PBEC, the answer is routine and thorough dental exams.

PBEC's own Dr. Tyler Davis examining a patient. Dentistry in horses is important because the mouth is the first part of The most common signs of dental the horse that is taking in and discomfort in horses include: processing food. Horses must grind

the horse is unable to chew overall health as influenced by the properly. It can lead to infection, mouth. abscesses in the mouth, and tooth loss. "You can get a rasp and without even Fractured tooth caused by looking in the horse's mouth, float the weakness or a foreign object points off, and you may be getting the picked up while eating. These vast majority of the work done," said most commonly cause Dr. Davis. "But a really good dental lacerations to the gums and exam with a speculum, a very good

From The Waiting Room

PBEC is Hiring! Do you live in South Florida and have a passion for equine care? PBEC is looking for full-time horse handlers in its Imaging Department! Job Requirements Duties include, but are not limited to: Assisting lab managers with patients during imaging studies, caring for each horse, and maintaining the cleanliness of the

Malocclusions: Periodontal

making a pocket around the

pockets caused by gum disease

tooth. Food gets caught in these

pockets and causes even more

decay. The disease progresses as

When identified, radiographs can

be performed to assess damage

below the surface of the mouth.

Contact your veterinarians at PBEC

for more information on their dentistry

services at 561-793-1599.

labs and facilities. • A minimum of two years equinerelated experience is required. Stallion and young horse experience is a plus. Monday through Friday and occasional Saturdays from October 2018 to May 2019.

Resumes may be faxed to 561-793-

~ Julie Russell on Itty Bitty

in love with this special moment between Dr. Marilyn Connor and her equine patient.

These animals are just as special to their vets as they are to their owners! USW.

Requestrian Rhorses Rhorsesofinstagram #pony #instahorse #horseriding #riding #gelding #mare #showjumping #equine #hunterjumper #horsebackriding

naturalhorsemanshipindia Encouraging!!! fern.wrighton.eventing Looking fab @%

pbequineclinic . Follow

bequineclinic #PBEC's own Dr. Weston Davis @westondavis_equinesurgery

becky.mullin@equineclinic.com.

2492 or e-mailed to

What our clients are saying...

"I am so thankful to Dr. Marilyn Connor for saving my miniature horse, Itty Bitty. She

owning animals and I was so grateful for all the timely updates while Itty Bitty was in the hospital. She also works with both my mares and has completely won both

Itty Bitty was admitted to the PBEC hospital with a colic diagnosis and has made a full recovery!

is the most compassionate veterinarian that I have dealt with in my lifetime of


Let's Get Social! Here's what was happening this month on PBEC's social media channels.

horse is sedated and standing, thus eliminating the risks associated with general surgery include smaller incision size. 6 decreased risk of infection, less pain, easie post-operative wound care, and a faster recovery and return to work for your horse! brought to you by ... #equinemedicine #equinesurgery

\$ 9 B







Palm Beach Equine Clinic

#PBEC #PBECvets #horsehealth #tip

#HorseHealth

Don't lose hope when it comes to preventing ulcers!

Published by Lindsay Brock [?] - August 22 at 12:09 PM - €

YOU CAN PREVENT

EQUINE ULCERS

Palm Beach Equine @PalmBeachEquine - Aug 20

snickers even among adults, it's no joke to horse owners."

over. They love her to death!"

pbequineclinic * Follow Palm Beach Equine Clinic Published by Lindsay Brock [?] - August 17 at 12:20 PM - 3 uineclinic Helping Z Momma feel 🗠 Did you know that nasal discharge (white in color) can be a sign that your

#PBEC #PalmBeachEquine #PBECvets





Raising The Bar In Equestrian PR

f 9 0 9



"First, we did a basic performance evaluation in hand," said Dr. Lewis. "Like any

Have You Heard About The PBEC Wellness Program? Hurry - this program will end on November 1, 2018!

- Deworming (Quest Gel, Moxidectin Gel) - Vetera Gold XP Vaccination (Eastern and Western equine

encephalomyelitis, rhinopneumonitis, influenza, tetanus and viremia caused by West Nile virus) - FREE! Physical Examination

> **Price: \$120** A \$172 Value

Dental Bundle

- Farm Visit

Price: \$176 A \$252 Value

Dr. Katie Atwood focuses on the science of equine

reproduction at PBEC. Photo by Erin Gilmore

science have prolonged the longevity of horses. What's New at PBEC

tractor in to raise and lower the phantom."

Healthcare Reminder: Equine

Dentistry is More Than Just

According to a study conducted by

their food into a finely masticated bolus before swallowing. The combination of

Floating is the term for rasping or filing

a horse's teeth to ensure an even,

properly aligned bite plane. While

scope of equine dentistry is much

broader and examines the horse's

exam on your horse? Dr. Davis

recommends every 12 months at the

very minimum. In many sport horses,

to prevent any problems that could

sideline them from training or

every three to four months.

the fact that they are working at such a

high level may require bi-annual exams

competition. Lastly, horses with known

dental problems may require exams

floating is the physical process, the

North Carolina State University.

Floating

What is floating?

PBEC initiated significant facility renovations in 2017, which included

improvements to their on-site breeding shed. The breeding shed is now covered

Additionally, PBEC recently incorporated the use of a SCA® CASA (computer

(velocity and type of movement), concentration (sperm count), morphology

assisted sperm analyzer) system into their reproduction work. An excellent way to improve quality control of a stallion's sperm, the system evaluates sperm motility

(sperm shape), DNA fragmentation (counting of fragmented sperm), vitality (live

and dead count) and acrosome reaction, which is what ultimately allows the sperm to penetrate the egg. Click to see PBEC's reproductive services in the news!

head-tilting and tossing a horse's upper jaw being larger than the lower and the fact that a horse difficulty chewing bit-chewing and tongue lolling chews by moving the jaw from side to tail-wringing and bucking side results in uneven wear of the teeth. drooling and bad breath This uneven wear may cause sharp edges, which hinder efficient chewing (sometimes) weight loss and and may ulcerate or lacerate the spillage of grain cheeks and tongue thus causing The most common dental incomplete mastication and sometimes problems in horses are: leading to problems like colic.

tongue. light source, and a dental mirror Tooth root infections that can allows you to see possible problems cause a tooth to die. and prevent those problems from Equine Odontoclastic Tooth becoming painful and affecting your Resorption and Hypercementosis horse's overall health." in geriatric horses: The buildup of a calcified area around the root of How often should you have a veterinarian perform a routine dental a horse's incisor and canine teeth.

performing laparoscopic surgery. Laparoscopy is a minimally invasive surgica technique where surgery is performed through small incisions using a specialized camera and instruments. Many laparoscop procedures can be performed while the

best! Sometimes a little TLC from the one horse should have its teeth checked? #PBEC recommends dental exams that love her the most is the best medicir

#PBECvets #horsehealth #tip

every 6-12 months depending on a horse's age and history.

